





Potravinarstvo Slovak Journal of Food Sciences vol. 14, 2020, p. 429-436 https://doi.org/10.5219/1335 Received: 10 February 2020. Accepted: 2 June 2020. Available online: 28 June 2020 at www.potravinarstvo.com © 2020 Potravinarstvo Slovak Journal of Food Sciences, License: CC BY 3.0 ISSN 1337-0960 (online)

THE EFFECT OF ANTIOXIDANTS ON THE QUALITY OF SEMI-FINISHED MINCED RABBIT MEAT

Dodo Tavdidishvili, Tsira Khutsidze, Manana Pkhakadze, Aleko Kalandia, Maia Vanidze

ABSTRACT

OPEN CACCESS

Under the current adverse environmental conditions, enrichment of the human diet with essential nutrients, including antioxidants, which exhibit immunostimulatory and adaptogenic properties and protect the body against the negative effects of free radicals, is extremely relevant. Their use in food production, including that of semi-finished meat products, improves the quality of such products and extends their shelf life. It is of scientific and practical interest to enrich rabbit meat with the antioxidant-containing plant raw materials and to study their influence on the quality parameters of semifinished products. In this work, modern, standard, commonly accepted methods of research were used to fulfill the stated objectives. Statistical processing of the results obtained and evaluation of the reliability of the data was carried out by statistical methods using IBM SPSS Statistics for Windows. This study demonstrates the expediency of using grape-seed powder, green tea extract, and amaranth/flax flour in semi-finished rabbit meat products. The optimum component composition and amount of multiple supplements to add to the semi-finished product were determined. The total phenolic and flavonoid content and antioxidant characteristics of the test samples were studied. The highest antioxidant potential was observed in samples with flax-containing multiple supplements. This paper demonstrates that microbiological indicators in all samples throughout the storage period, in line with hygienic requirements, were lower than those in semifinished products containing multiple supplements as compared with a reference sample, while organoleptic indicators of quality were more stable. The content of toxic elements indicates the sanitary reliability of semi-finished products. Determination of the acid number and peroxide number values during storage revealed high resistance of semi-finished products containing multiple supplements to the accumulation of free fatty acids and peroxide compounds. The obtained data indicate the effectiveness of using developed semi-finished products as antioxidant products in the diet of the population.

Keywords: minced rabbit meat; plant raw materials; antioxidant properties; oxidation processes; quality indicators

INTRODUCTION

The maintenance of population health and quality of life is a major task of the world today. Scientific evidence has established that 10% of human health depends on the health system, 20% on hereditary factors, 20% on environmental factors, and 50% on human lifestyle and nutrition. Under the current adverse environmental conditions, enrichment of the human diet with essential nutrients, whose deficiency in the body leads to decreased immunity and metabolic disorders, as well as cardiovascular, oncological, and other diseases, is extremely relevant. In this regard, along with proteins, vitamins, and minerals, antioxidants, which have a wide range of biological effects, also deserve attention: they protect the body against the negative effects of free radicals and have immunostimulant, cardioprotective, antitumor and adaptogenic properties. (Lapin et al., 2007; Gichev and Gichev, 2012; Packer, 2001; Plavinsky and Plavinskaia, 2013; Tarakhovsky et al., 2013). It is believed that despite their high effectiveness, some synthetic antioxidants have adverse effects on human health; however, antioxidants of natural origin, including polyphenolic compounds found in plant raw materials, are minimally toxic and do not cause adverse reactions (Carocho and Ferreira, 2013; Kumar et al., 2013; de Oliveira et al., 2018; Shahidi and Ho, 2005; Shebis et al., 2013). The use of plant supplements that contain functionally different antioxidants is very important in the production of healthy foods, including semi-finished meat products. Preventing the accumulation of harmful oxidative products, they reduce losses resulting from oxidative spoilage and extend their shelf life (Denisovich, 2006; Magsood et al., 2013; Nasonova, 2008; Nikitina et al., 2011; Stratil et al., 2006; Tomović et al., 2017). In the food industry, antioxidant activities are the result of interactions between air and oxygen; they are also used to increase the microbiological stability of foods and improve their quality indicators (Banerjee et al., 2017; Kuzmina et al., 2017; Mandro et al., 2009; Poliakov et al., 2017).

Among products containing natural antioxidants that can be used as an antioxidant supplement in semi-finished minced meat products, of particular importance are grape seed and green tea extract, which are characterized by a high polyphenol content (Caleja et al., 2017; Higdon and Frei, 2003; Perumalla and Hettiarachchy, 2011; Shebis et al., 2013; Yashin et al., 2009). Together with natural antioxidants, we believe it is appropriate to use flax and amaranth as a functional supplement, as a source of plant protein enriching and additional biologically active ingredients (Bernacchia et al., 2014; Kalač and Moudrý, 2000; Kidyaev et al., 2017; Oomah, 2001; Pastor and Acanski, 2018; Pękal and Pyrzynska, 2014; Perumalla et al., 2011). Therefore, it is of scientific and practical interest to enrich rabbit meat with the above-mentioned supplements and study their influence on the quality parameters of semi-finished products.

The work aims to develop technology to produce semifinished rabbit meat products with antioxidant properties using a multiple plant supplement. Scientific hypothesis

Scientific hypothesis

The addition of multiple supplements to semi-finished rabbit meat products will increase their resistance to the accumulation of oxidative products and improve quality indicators.

MATERIAL AND METHODOLOGY

The studies were carried out in the laboratories of the Department of Food of Akaki Tsereteli State University and the Department of chemical analysis and food safety of Shota Rustaveli State University. The study included natural semi-finished minced rabbit meat products made according to traditional recipes and model semi-finished and finished rabbit meat products containing plant supplements made according to recipes and technologies that we developed.

Test samples: 1 - Onion-containing semi-finished product; 2 - Fried onion-containing semi-finished product; 3 - Steamed onion-containing semi-finished product; 4 - Semi-finished product containing grape-seed and amaranth flour with multiple supplements; 5 - Fried semi-finished product containing grape-seed and amaranth flour with multiple supplements; 6 - A steamed semi-finished product containing grape-seed and amaranth flour with multiple supplements; 7- Semi-finished product containing grape-seed and flax flour with multiple supplements;

8 - Fried semi-finished product containing grape-seed and flax flour with aultiple supplements; 9 - A steamed semi-finished product containing grape-seed and flax flour with aultiple supplements.

Total phenolic compounds were defined using Folin-Ciocalteu spectral methods (Stratil et al., 2006). The total flavonoid content (TFC) was determined by the aluminium chloride colorimetric method as previously described (Pękal and Pyrzynska, 2014). Antioxidant activity was determined by using the DPPH (2,2-Diphenyl-1-picrylhydrazil) method (Okawa et al., 2001).

During microbiological analysis, the quantities of mesophilic aerobic and facultative anaerobic

microorganisms in rabbit meat were determined according to the state standard "Food products. Methods for determining the quantities of mesophilic aerobic and facultative anaerobic microorganisms" - State Standard GOST 10444.15-94. The number of intestinal bacilli was determined according to the state standard "Food products. Methods for the detection and determination of the number of bacteria of the Escherichia coli group (coliform bacteria)" - State Standard GOST 30518-97/GOST P 50474-93. Salmonella was determined according to state standard "Food products. Methods for the detection of bacteria of the genus Salmonella" - State Standard GOST 30519-97. The heavy metal content was determined on a SHIMADZU AA-6200 atomic adsorption spectrophotometer, the lead content by State Standard GOST 26932-86, the cadmium content by State Standard GOST 26933-86, the mercury content by State Standard GOST 26927-86 and the arsenic content by State Standard GOST 26930-86.

The peroxide number value was determined according to State Standard **GOST 8285-91**. The method is based on the interaction of oxidative products of animal fats (peroxides and hydro-peroxides) with iodic potassium in a solution of acetic acid and isooctane or chloroform, with subsequent quantitative determination of iodine released by a solution of sodium thiosulfate using the titrimetric method.

The fatty acid value was determined according to the standard **GOST 13496.18-85**. The method is based on the neutralization of free fatty acids extracted from the product by a mixture of chloroform and ethyl alcohol with a $0.1 \text{ mol.} \text{L}^{-1}$ solution of potassium hydroxide.

Organoleptic indices were determined on a scale of 1 to 9 according to the following characteristics: appearance, colour, smell, taste, consistency, and juiciness.

Statistical analysis

To analyse the test parameters (total phenolic and total flavonoid content in the test samples, a correlation between total phenols and antioxidant activity) of natural semi-finished minced rabbit meat products, a statistical analysis was conducted of the obtained data, and the reliability of the obtained data was evaluated by statistical methods using the Windows IBM SPSS Statistics software program (version 20.0). To describe the continuous variables, we used statistical functions of the mean and standard deviation. Graphical interpretation of the results was carried out by using Microsoft Excel. The results of statistical analysis are presented in Tables 1 - 5 and Figures 1 - 4, and each value is an average of at least 10 determinations. Then, we computed the error of each measurement and calculated the squared errors to compute the absolute measurement error. We selected the value of reliability p = 0.95. Based on the number of measurements and the value of reliability. Student's coefficient equals t =3.77 (Figure 2 and Figure 3) (Romanov and Komarov, 2002).

RESULTS AND DISCUSSION

Pursuant to the stated goal, in the first stage of this work, we selected the main recipe components for the product. To prepare the reference samples, we added rabbit fat and spices to minced rabbit meat. The main ingredients in the reference sample recipes were minced rabbit meat, rabbit fat, onion, grape-seed powder, green tea extract, and amaranth/flax flour as multiple supplements. The multiple supplements were produced from grape-seed powder and hydrated amaranth/flax flour. Hydration was carried out in green tea extract - Hydromodulus 1:3 (1part of flour on 3 parts of extract). The multiple supplements were produced from grape-seed powder and hydrated amaranth/flax flour. Hydration was carried out in green tea extract -Hydromodulus 1:3 (1 part of flour on 3 parts of extract). The ratio of ingredients in multiple supplements was determined based on the optimum organoleptic parameters of semi-finished products under study.

The component and quantitative contents of multiple supplements are shown in Table 1. The amount of multiple supplements added to 100 g of semi-finished product was 30.2 g in the case of amaranth and 25.8 g in the case of flax flour.

In all samples except the one that did not contain a plantbased supplement, we determined the total phenolic content, flavonoid content, and antioxidant characteristics. To determine changes in these parameters as a result of heat treatment, meat was steamed. For this purpose, we took 9 test samples. The results obtained are illustrated in Figures 1 - 4. As can be seen from the diagrams, according to the total phenolic (Figure 1) and flavonoid (Figure 2) contents, samples with the flax supplements had the best characteristics. Since the contents of grape-seed and green tea extract in all test samples were almost identical, this difference can be explained by the chemical composition of flax, in particular, by the content of phenolic compounds and flavonoids.

 Table 1 Components and quantitative composition of a multiple supplement.

No	Name of component	Content, %	
1	Grape seed	0.7	
2	Amaranth flour/flax flour	24.8	
3	Green tea extract	74.5	

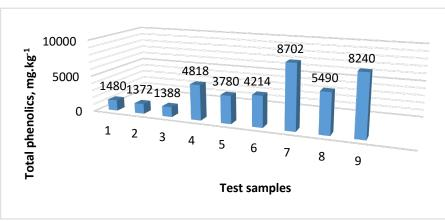


Figure 1 Total phenolic content in the test samples.

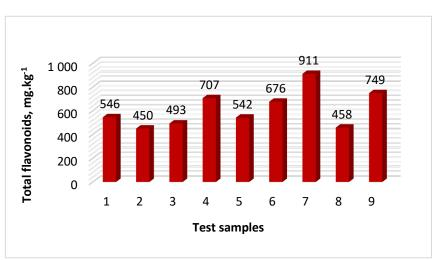


Figure 2 Total flavonoid content in the test samples.

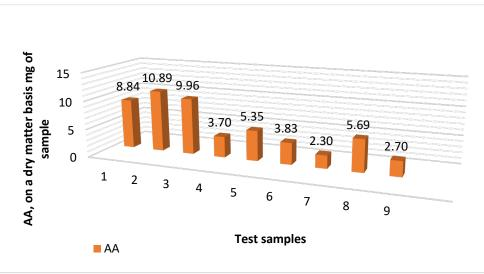


Figure 3 Antioxidant activity on a dry matter basis mg of sample.

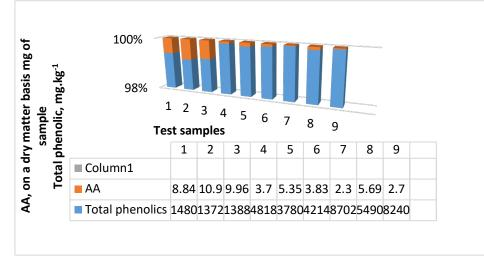


Figure 4 The correlation between total phenols and antioxidant aactivity.

The component and quantitative contents of multiple supplements are shown in Table 1. The amount of multiple supplements added to 100 g of semi-finished product was 30.2 g in the case of amaranth and 25.8 g in the case of flax flour. In all samples except the one that did not contain a plant-based supplement, we determined the total phenolic content, flavonoid content, and antioxidant characteristics. To determine changes in these parameters as a result of heat treatment, meat was steamed. For this purpose, we took 9 test samples. The results obtained are illustrated in Figures 1 - 4. As can be seen from the diagrams, according to the total phenolic (Figure 1) and flavonoid (Figure 2) contents, samples with the flax supplements had the best characteristics. Since the contents of grape-seed and green tea extract in all test samples were almost identical, this difference can be explained by the chemical composition of flax, in particular, by the content of phenolic compounds and flavonoids.

The total phenolic and flavonoid (Figure 2) contents were highest in semi-finished products (samples 1, 4 and 7), and after heat treatment, the value of phenolic compounds decreased by 5.3% in a steamed flax-containing sample (9) and by 36.9% in a fried flax-containing sample (8), and

accordingly, the total flavonoid content decreased by 17.8% in the sample (9) and by 49.7% in the sample (8).

The phenolic compound content was 12.5% lower in the steamed amaranth-containing sample (6) and 21.5% lower in the fried sample (5). The total flavonoid content decreased by 4.4% and 23.3%, respectively. In the onion-containing samples, after their heat treatment, the phenolic compound content decreased by 7.3% in the fried sample (2) and by 6.2% in the steamed sample (3), while the flavonoid content decreased by 17.6% and 9.7%, respectively. The higher content of polyphenols in the steamed products was due to the use of the efficient mode of thermal treatment.

Figure 3 illustrates the antioxidant characteristics of a test sample. It shows that the highest antioxidant potential was observed in the sample containing the flax supplement. This would suggest that samples containing the flax supplement will be oxidized more slowly than other samples.

The diagram illustrating the correlation between total phenols and antioxidant activity (Figure 4) shows that the higher the total phenol phenolic content in samples, the higher their antioxidant activity (AA).

Potravinarstvo Slovak Journal of Food Sciences

SI - 16 P.C.	Mesophilic-aerobic and facultative anaerobic counts, cfu.g-1 (colony-forming unit per gram), less than				
Shelf-life, days	Control sample	Onion-containing semi-finished product	Amaranth-containing semi-finished product	Flax-containing semi- finished product	
0	5.3×10 ²	3.8×10 ²	3.4×10^{2}	3.0×10 ²	
36	2.5×10^{3}	2.3×10^{3}	1.9×10^{3}	2.0×10^{3}	
54	2.8×10^{3}	2.7×10^{3}	2.2×10^{3}	2.2×10^{3}	
72	3.1 ×10 ³	3.0×10 ³	2.6×10 ³	2.5×10 ³	
90	3.6 ×10 ³	3.3×10 ³	3.0×10 ³	2.9×10 ³	

 Table 2 Microbiological indicators of semi-finished products during storage.

 Table 3 Content of toxic substances in rabbit meat semi-finished products.

		Semi-finished product			
Indicators	Acceptable norm, mg.kg ⁻¹	Onion-containing semi- finished product	Amaranth- containing semi- finished product	Flax-containing semi-finished product	
Lead	Up to 0.5	0.08 ± 0.01	0.05 ± 0.01	0.07 ± 0.003	
Cadmium	Up to 0.05	< 0.01	-	-	
Arsenic	Up to 0.1	< 0.0025	-	-	
Mercury	Up to 0.03	0.011 ± 0.005	0.015 ± 0.001	0.01 ± 0.005	

Table 4 Change in the peroxide number values of semi-finished products during storage at a temperature of -18°C.

Shalf lifa	Peroxide number value, mmole(1/2O ₂)/kg				
Shelf life, - full day	Reference sample	Onion-containing semi-finished product	Amaranth-containing semi-finished product	Flax-containing semi- finished product	
0	0	0	0	0	
12	0	0	0	0	
24	1.45	0.65	0.58	0.52	
36	1.76	0.83	0.72	0.67	
48	2.68	1.56	1.03	0.96	
60	4.5	1.75	1.67	1.43	
72	5.28	2.12	1.93	1.74	
90	7.34	2.96	2.32	2.15	

Table 5 Change in the acid-number values of semi-finished products during storage at temperature of -18 °C.

Shalf life	Acid-number value, mg KOH/g				
Shelf life, - days	Reference sample	Onion-containing semi-finished product	Amaranth-containing semi-finished product	Flax-containing semi- finished product	
0	0.47	0.39	0.18	0.21	
12	0.83	0.76	0.33	0.31	
24	0.98	0.87	0.52	0.37	
36	1.36	1.15	0.54	0.46	
48	1.43	1.21	0.57	0.51	
60	1.59	1.42	0.65	0.62	
72	1.78	1.59	0.74	0.71	
90	2.89	2.38	1.22	1.11	

Accordingly, the semi-finished rabbit meat products exhibit antioxidant properties due to the presence of a multiple supplement additive in the recipe.

When storing semi-finished meat products, it is essential to avoid bacteriological contamination. Thus, at the next stage of this work, we studied changes in microbiological indicators of minced semi-finished products of the developed rabbit meat under low temperature (-18 °C) storage conditions: the mesophilic-aerobic and facultative anaerobic count, colon bacillus group (Coliforms) bacteria,

pathogenic microorganisms, including salmonellas (Table 2).

The data obtained indicate that throughout the storage period, the mesophilic-aerobic and facultative anaerobic count, in all samples, being in compliance with the hygienic requirements of microbiological safety, was less in semi-finished products containing multiple supplements than in the reference samples. This allowed us to conclude that the multiple supplements had an inhibitory effect on the development of microorganisms. No colon *Bacillus* group bacteria or pathogenic microorganisms, including salmonellas, were found in samples, which also indicates the safety of semi-finished products.

Under today's difficult environmental conditions, food safety issues are of high relevance. Therefore, we identified the content of the toxic substances in the meat of rabbit breeds under study (Table 3). An analysis of Table 3 shows that the contents of lead, cadmium, arsenic, and mercury in different rabbit breeds did not exceed acceptable standards, which indicates their safety, as well as their sanitary and hygienic reliability.

It is known that lipid oxidation processes occur in meat products during storage, resulting in the accumulation of superoxide compounds. Therefore, we studied the dynamics of changes in the peroxide number reflecting the intensity of oxidative processes during storage at a low temperature (-18 °C). In parallel, we determined the acidnumber value, which indicates the formation of free fatty acids in the products as a result of the hydrolytic spoilage of fats. As a reference sample, we took natural minced rabbit meat semi-finished products. The results are shown in Tables 4 and 5.

The analysis of these tables showed that the storage of rabbit meat semi-finished products was accompanied by an increase in acid-number and peroxide values. However, these processes were more intense in a reference sample than in the samples containing onions and multiple supplements. In particular, after 48 days of storage, the acid- number value was 15.4% lower than in a sample containing the onion supplement, 60.1% lower in a sample containing multiple supplements with amaranth, and 64.3% lower in the sample with flax-containing multiple supplements. After 90 days of storage, the acid- number values of samples with aultiple supplements containing onion, amaranth and flax flours were 17.6%, 57.8% and 61.6% lower, respectively, and remained within permitted limits.

The difference between the acid-number values in the amaranth- and flax-containing samples, in our opinion, was due to the fact that flax flour contains more phenolic compounds than amaranth (Bernacchia et al., 2014; Kalač and Moudrý, 2000; Kidyaev et al., 2017; Oomah, 2001; Pastor and Acanski, 2018; Pękal and Pyrzynska, 2014).

The dynamics of change in peroxide number values during the storage of semifinished products were approximately similar. Particularly, after 48 days of storage, the mean peroxide number values as compared with reference samples were 41.8%, 61.6%, and 64.2% lower in samples with the onion, amaranth and flax supplements, while after 90 days of storage, these values were 59.7%, 68.4% and 70.7% lower, respectively.

The higher stability of the test samples as compared with the reference samples to the accumulation of free fatty acids and peroxide compounds is explained by the presence of plant supplements with antioxidant activity in their composition that slows the rate of these processes.

The results obtained confirm similar data available in the literature. For example, the addition of grape-seed powder, green tea extract (Perumalla et al., 2011; Reshetnik et al., 2014), dihydroquercetin (Kuzmina et al., 2017; Nasonova, 2008), pignoli nut extract nut (Litvinova, **2012)** and rosemary (Sharigina, 2011) to semi-finished meat products prevents the accumulation of oxidative products and protects semi-finished products against oxidative spoilage. According to Sharigina (2011), this is caused by the impact of the supplement's active components (phenolic diterpenes, including carnosic acid, essential oils, bioflavanoids, catechins) on chain reactions.

We studied organoleptic indicators of the quality of semifinished and finished products. After 60 days of storage of the semi-finished products, the reference sample had a more pronounced foreign flavour as compared with samples containing multiple supplements, which perhaps was due to faster accumulation of oxidative products in the reference sample. As to colour stability, after 60 days of storage, it was more stable in samples containing multiple supplements, which was due to the presence of ingredients with antioxidant properties.

The finished product had better consistency and juiciness than the reference sample, which is explained by the high water-retention and water-binding ability of amaranth and flax flour (Carocho, Morales and Ferreira, 2018; Denisovich, 2006; Higdon and Frei, 2003; Tarakhovsky et al., 2013; Tavdidishvili et al., 2018; Vaitanis and Khodyreva, 2017).

Based on the above, samples containing multiple supplements, both semi-finished and finished products had better organoleptic indicators of quality during storage.

Thus, a multiple plant supplement that protects products against microbiological and oxidative spoilage and improves their quality imparts the antioxidant properties to the developed semi-finished products, demonstrating the effectiveness of their use in the production of healthy semi-finished meat products.

CONCLUSION

- 1. To impart antioxidant properties to minced semifinished rabbit meat products, we have proven the effectiveness of using grape-seed powder, green tea extract, and amaranth/flax flour as multiple supplements in the recipe.
- 2. We have determined the optimum component composition of multiple supplements to added to semi-finished rabbit meat products: 0.7% grape-seed powder, 24.8% amaranth flour/flax flour, and 74.5% green tea extract. The amount of multiple supplements to be added to 100 g of semi-finished product is 30.2 in the case of amaranth flour and 25.8 g in the case of flax flour.
- 3. In the test samples, we studied the total phenolic and flavonoid content. It has been established that the highest antioxidant potential was observed in samples with flax-containing multiple supplements.
- 4. Microbiological indicators of semi-finished products with multiple supplements throughout storage at low temperature were in line with the hygienic safety requirements, and organoleptic indicators of quality were more stable as compared with a reference sample. The content of toxic elements indicates the sanitary reliability of semi-finished products.
- 5. The higher stability of semi-finished rabbit meat products with a control sample to the accumulation of free fatty acids and peroxide compounds has been established.

REFERENCES

Banerjee, R., Verma, A. K., Siddiqui, M. W. 2017. *Natural antioxidants. Applications in foods of animal origin.* 1st ed. NEW YORK, USA : Apple academic press, 414 p. ISBN-9781315365916. <u>https://doi.org/10.1201/9781315365916</u>

Bernacchia, R., Preti, R., Vinci, G. 2014. Chemical composition and health benefits of flaxseed. *Austin Journal of Nutrition and Food Sciences*, vol. 2, no. 8, p. 1045.

Caleja, C., Barros, L., Amilcar, L., Antonio, M., Beatriz, P. P., Oliveira, I., Ferreira, C. F. R. 2017. A comparative study between natural and synthetic antioxidants: evaluation of their performance after incorporation into biscuits. *Food Chemistry*, vol. 216, p. 342-346. https://doi.org/10.1016/j.foodchem.2016.08.075

Carocho, M., Ferreira, I. S. F. R. 2013. A survey of antioxidants, prooxidants, and related contradictions: natural and synthetic compounds. Screening and analysis methodologies and future prospects. *Food and Chemical Toxicology*, vol. 51, p. 15-25. https://doi.org/10.1016/j.fct.2012.09.021

Carocho, M., Morales, P., Ferreira, I. S. F. R. 2018. Antioxidants: reviewing the chemistry, food applications, legislation and role as preservatives. *Trends in Food Science* & *Technology*, vol. 71, p. 107-120. https://doi.org/10.1016/j.tifs.2017.11.008

de Oliveira, V. S., Ferreira, F. S., Cople, M. C. R., Labre, T. S., Augusta, I. M., Gamallo, O. D., Saldanha, T. 2018. Use of natural antioxidants in the inhibition of cholesterol oxidation: a review. *Comprehensive Reviews in Food Science and Food Safety*, vol. 17. p. 1465-1482. <u>https://doi.org/10.1111/1541-4337.12386</u>

Denisovich, Y. 2006. *Development of technology of chicken minced meat with extended storage life*: dissertation theses. Ulan – Ude, 22p. Available at: http://tekhnosfera.com/razrabotka-tehnologii-kurinogo-farsha-s-prolongirovannymi-srokami-hraneniya.

Gichev, Y. Y., Gichev, Y. P. 2012. *Biologically active food additives and human health. New guide to micronutrientology.* 4th ed. suppl. Moscow : Triada -X, p. 86. ISBN 5-8249-0043-4.

GOST 10444.15-94. "Food products. Methods for determining the amount of mesophilic aerobic and facultative-anaerobic microorganisms".

GOST 30518-97/GOST P 50474-93. "Food products. Methods for *the detection and determination of the number of bacteria of the Escherichia coli group (coli form bacteria)*.

GOST 30519-97. "Food products. Methods for the detection of bacteria of the genus Salmonella

Higdon, J. V., Frei, B. 2003. Tea catechins and polyphenols: health effects, metabolism, and antioxidant functions. *Critical Reviews in Food Science and Nutrition*, vol. 43, no. 1, p. 89-143. https://doi.org/10.1080/10408690390826464

Kalač, P., Moudrý, J. 2000. Composition and nutritional value of amaranth seeds. *Czech Journal of Food Science*, vol. 18, p. 201-206, <u>https://doi.org/10.17221/9651-CJFS</u>

Kidyaev, S. N. Litvinova, E. V., Jamalov, N. K. 2017. Amaranth as an unconventional source of protein for meat products. *Meat Technologies*, vol. 11, no. 79, p. 34-37.

Kumar, P., Kumar, S., Tripathi, M. K., Mehta, N., Rajeev Ranjan, Bhat, Z. F., Singh, P. K. 2013. Flavonoids in the development of functional meat products: *A review Article (PDF Available) in Veterinary World*, vol. 6, no. 8, p. 573-578. https://doi.org/10.5455/vetworld.2013.573-578

Kuzmina, N., Petrov, O., Guseva, I. 2017. Quality management convenience food poultry meat with antioxidants during storage. J. *Vestnik of the Mari State University*, vol. 3.

no. 3, 11 p. Available at: https://cyberleninka.ru/article/n/upravlenie-kachestvompolufabrikatov-iz-myasa-ptitsy-s-antioksidantom-v-protsesseih-hraneniya/viewer.

Lapin, A. A., Borisenkov, M. F., Karmanov, A. P., Berdnik, I. V., Kocheva, L. S., Musin, R. Z., Magdeev, I. M. 2007. Antioxidant properties of plant products. J. *Chemistry of plant raw materials*, vol. 2. p. 79-83. Available at: https://cyberleninka.ru/article/n/antioksidantnye-svoystvaproduktov-rastitelnogo-proishozhdeniya/viewer.

Litvinova, V. 2012. Development of recipes and current evaluation of meat semi-finished products using vegetable raw materials : dissertation theses. Moscow State University of Technologies and Management after K.G. Razumovsky Moscow, 25 p. Available at: http://www.mgutm.ru/files/graduates-anddoctors/avtoreferat litvinova v a.pdf.

Mandro, N. M., Borozda, A. V., Denisovich, Y. Y. 2009. Development of technology of minced meat using natural antioxidant. *Bulletin of Altai State Agrarian University, Agricultural product processing.* vol. 55, no. 5. p. 72-75. Available at:

http://www.asau.ru/vestnik/2009/5/Pererabotka_Mandro.pdf.

Maqsood, S, Benjakul, S, Shahidi, F. 2013. Emerging role of phenolic compounds as natural food additives in fish and fish products. *Journal Critical Reviews in Food Science and Nutrition*. vol. 53, no. 2, p. 162-179. https://doi.org/10.1080/10408398.2010.518775

Nasonova, V. 2008. Comparative study of anti-oxidative activity of dihydroquercetin in meat products : dissertation theses, Moscow, 23 p. Available at: http://www.dslib.net/texnologia-mjasa/sravnitelnoeizuchenie-antiokislitelnoj-aktivnosti-digidrokvercetinav html

Nikitina, A. V. M. S., Azarova, N. G., Tkachuk, M. M., 2014. Meat semi-finished products with functional purpose. *Scientific Works of Odessa National Academy of Food Technologies*, vol. 2, no. 46, p. 168-171.

Okawa, M., Kinjo, J., Nohara, T., Ono, M. 2001. DPPH (1,1-diphenyl-2-picrylhydrazyl) radical scavenging activity of flavonoids obtained from some medicinal plants. Biological and Pharmaceutical Bulletin, vol. 24, no. 10, p. 1202-1205. https://doi.org/10.1248/bpb.24.1202

Oomah, 2001. Flaxseed as a functional food source. *Journal of the Science of Food and Agriculture*. vol. 81, p. 889-894. https://doi.org/10.1002/jsfa.898

Packer, L. 2001. *Handbook of antioxidants Hardcover*. 2nd ed. Florida, USA : CRC Press; 732 p. ISBN-13: 978-0824705473.

Pastor, K., Acanski, M. 2018. The chemistry behind amaranth grains. *Journal of Nutritional Health Food and Engineering*, vol. 8, no. 5, p. 358-360. https://doi.org/10.15406/jnhfe.2018.08.00295

Pękal, A., Pyrzynska, K. 2014. Evaluation of aluminium complexation reaction for flavonoid content assay. *Food Analytical Methods*, vol. 7, no. 9, p. 1776-1782. https://doi.org/10.1007/s12161-014-9814-x

Perumalla, A. V. S., Hettiarachchy, N. S. 2011. Green tea and grape seed extracts — Potential applications in food safety and quality. *Food Research International*, vol. 44, no. 4, p. 827-839. https://doi.org/10.1016/j.foodres.2011.01.022

Plavinsky, S., Plavinskaia, S. 2013. The role of antioxidants in the treatment and prevention of human diseases. *MEDICINE*, no. 1, p. 41-54.

Potravinarstvo Slovak Journal of Food Sciences

Poliakov, V., Abramova, I., Vorobiova, E., Galiamova, L., Golovacheva, N. 2017. Antioxidants and their use in the alcoholic beverage industry. Food Industry. no. 12, p. 12-15.

Reshetnik, E. I., Mandro, N. M., Sharipova, T. V., Maksimyuk, V. A. 2014. The possibility to use the flour of grape breed "Amursky" as an antioxidant additive when designing gerodietetical meat and vegetable prepared food. Technique and technology of food production, no. 2, p. 71-75.

Romanov, V. N., Komarov, V. V. 2002. Analysis and processing of experimental data. Saint Petersburg, Russia : Available SZTU. 113 at: https://www.twirpx.com/file/199303/.

Shahidi, F., Ho, Ch. 2005. Phenolic compounds in food and natural health products (ACS Symposium Series). 1st ed. Washington D. C., USA : American Chemical Society, 320 p. ISBN-13 978-0841238916. https://doi.org/10.1021/bk-2005-0909.ch001

Sharigina, Y. I. 2011. Improvement of minced meat semifinished products technology using natural substances with antioxidant properties :dissertation theses. Kaliningrad. 20 p. Available at:

https://www.dissercat.com/content/sovershenstvovanietekhnologii-rublenykh-myasnykh-polufabrikatov-sispolzovaniem-prirodnykh-.

Shebis, Y., Iluz, D., Kinel-Tahan, Y., Dubinsky, Z., Yehoshua, Y. 2013. Natural antioxidants: function and sources. Food and Nutrition Sciences, vol. 4, no. 6, p. 643-649. https://doi.org/10.4236/fns.2013.46083

Stratil, P., Klejdus, B., Kubáň, V. 2006. Determination of total content of phenolic compounds and their antioxidant activity in vegetables evaluation of spectrophotometric methods. Journal of Agricultural and Food Chemistry, vol. 54, no. 3, p. 607-616. https://doi.org/10.1021/jf052334j

Tarakhovsky, Y. S., Kim, Y. A., Abdrasilov, B. S., Muzafarov, E. N. 2013. Flavonoids: biochemistry, biophysics, medicine. PUSHCHINO : Sunchrobook, 310 p. ISBN 978-5-91874-043-9.

Tavdidishvili, D., Khutsidze, T., Tsagareishvili, D., Mamrikishvili-Okreshidze, L. 2018. Studying the impact of non-traditional supplements on the quality of the minced rabbit meat products. Potravinarstvo Slovak Journal of Food 806-814. Sciences. vol. 12. no. 1. p. https://doi.org/10.5219/982

Tomović, V., Jokanović, M., Šojić, B., Škaljac, S., Ivić, M. 2017. Plants as natural antioxidants for meat products. Article (PDF Available) in IOP Conference Series Earth and Environmental Science, vol. 85, no. 1, p. 12-30. https://doi.org/10.1088/1755-1315/85/1/012030

Vaitanis, M. A., Khodyreva, Z. R. 2017. Comparative analysis of functional-technological properties of combined masses. Scientific Conference with International Participation "Food and processing development industries of Russia: Personnel and science, Moscow State University of food production, p. 19-21. ISBN 978-5-9920-0293-5. Available at: http://www.mgupp.ru/science/zhurnaly/sbornikikonferentsiy-mgupp/doc/2017кадрыИнаукаЧасть3.pdf.

Venskutonis, P. R., Kraujalis, P. 2013. Nutritional components of amaranth seeds and vegetables: a review on composition, properties, and uses. vol. 12, p. 381-412. https://doi.org/10.1111/1541-4337.12021

Yashin, Y. I., Ryzhnev, V. Y., Yashin, A. Y., Chernousova, N. I. 2009. Natural antioxidants. Content in food products and their effect on human health and aging. Moscow, Russia : "TransLit" Publishing House, 212 p. ISBN 978-5-94976-727-6.

Acknowledgments:

This work was supported by the Shota Rustaveli National Science Foundation of Georgia (SRNSFG) [grant FR 17-353 "Development of Technologies for Producing and Storage of Healthy Foods by Using Rabbit Meat"].

Contact address:

Dodo Tavdidishvili, Akaki Tsereteli State University, Faculty of Engineering and Technology, Department of Food Technology, 59 Tamar Mephe str., 4600 Kutaisi, Georgia, Tel.: +995599432628,

E-mail: drtavdi@gmail.com

ORCID: https://orcid.org/0000-0002-7460-8209

*Tsira Khutsidze, Akaki Tsereteli State University, Faculty of Engineering and Technology, Department of Food Technology, 59 Tamar Mephe str., 4600 Kutaisi, Georgia, Tel.: +995551412585,

E-mail: cirakh@gmail.com

ORCID: https://orcid.org/0000-0001-5748-856X

Manana Pkhakadze, Akaki Tsereteli State University, Faculty of Maritime Transport, Department of logistics software and information systems - Associate- Professor, 59 Tamar Mephe str., 4600 Kutaisi, Georgia, Tel.: +995577131803,

E-mail: mananafxakadze@mail.ru

ORCID: https://orcid.org/0000-0001-9570-9263

Aleko Kalandia, Batumi Shota Rustaveli State University, Faculty of Natural Sciences and Health Care, Department of Chemistry, 35 Ninoshvili, 6010, Batumi, Adjara, Georgia,

E-mail: aleko.kalandia@bsu.edu.ge

ORCID: https://orcid.org/0000-0002-9139-2235

Maia Vanidze, Batumi Shota Rustaveli State University, Faculty of Natural Sciences and Health Care, Department of Chemistry, 35 Ninoshvili, 6010, Batumi, Adjara, Georgia,

E-mail: maia.vanidze@bsu.edu.ge

ORCID: https://orcid.org/0000-0003-0807-0735

Corresponding author: *